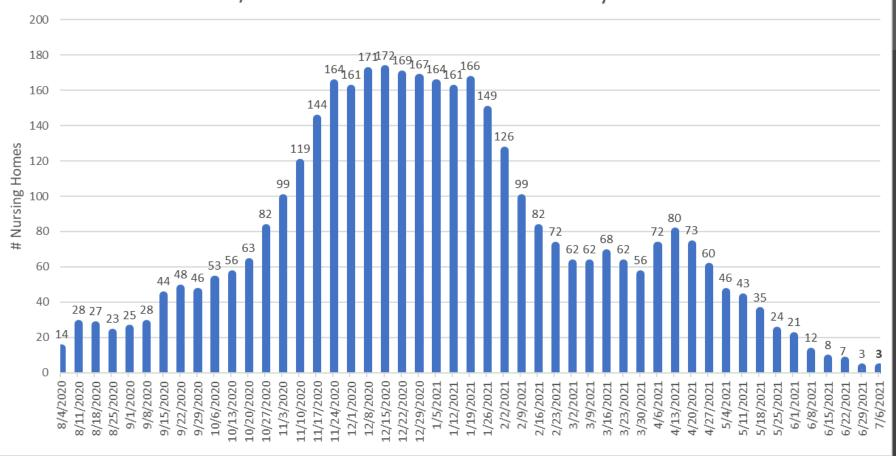
Nursing Home Data

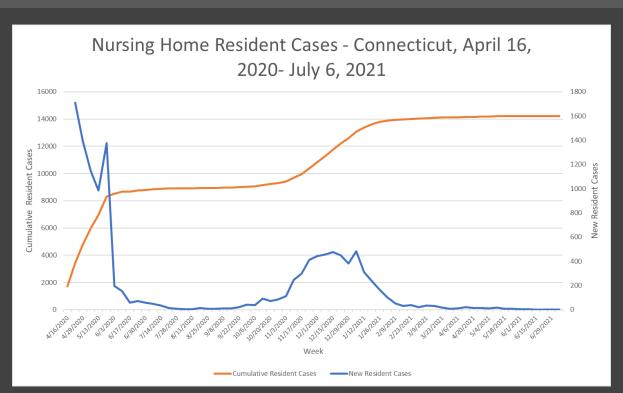
Nursing Homes with Newly-Diagnosed COVID-19 Among Residents AND/OR Staff in the Most Recent 14-day Period



Nursing Home Resident Incidence, statewide

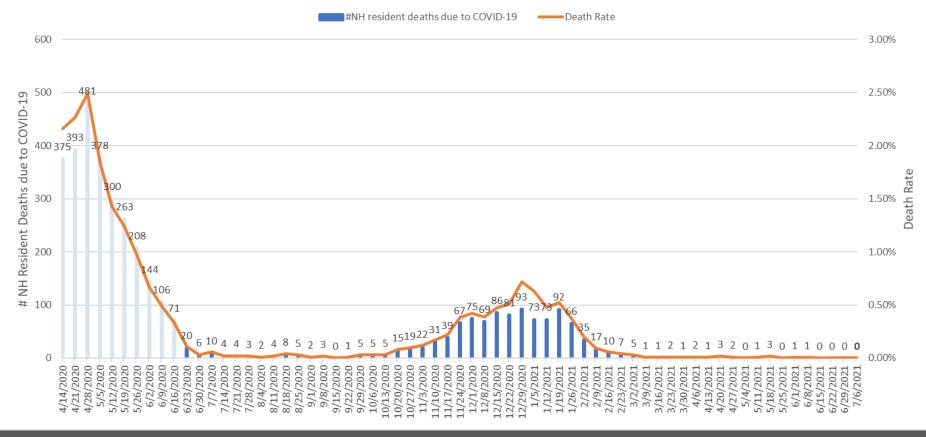
April 16, 2020 – July 29, 2021

Resident Census: 18,657

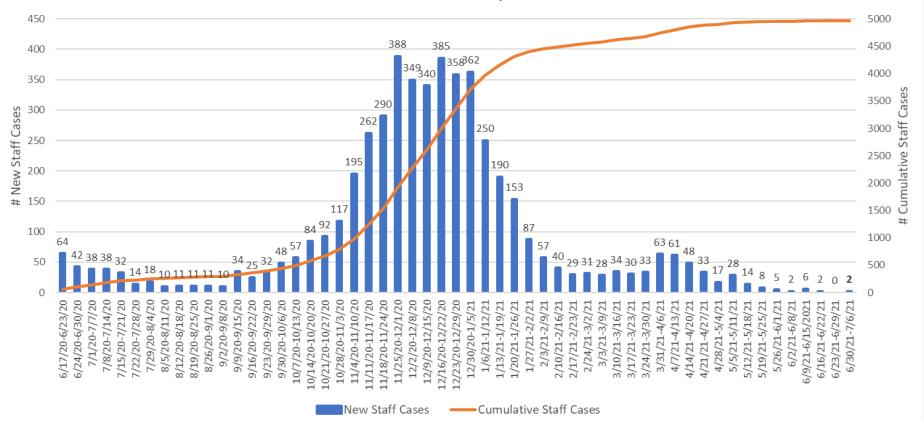


| | New Resident | Cases |
|--------------------|---------------|----------|
| Date Reported | (diagnosed th | at week) |
| 6-April | 10 | |
| 13-April | 20 | |
| 20-April | 13 | |
| 27-April | 14 | |
| 4-May | 10 | |
| 11-May | 17 | |
| 18-May | 7 | |
| 25-May | 6 | |
| 1-Jun | 4 | |
| 8-Jun | 5 | |
| 15-Jun | 1 | |
| 22-Jun | 1 | |
| 29-Jun | 0 | |
| 6-July | 1 | |
| Facility Metrics | | #Nursing |
| | | Homes |
| New res. cases, la | st 2 weeks | 1 (-0) |
| No new res. cases | s, >2 weeks | 208 |

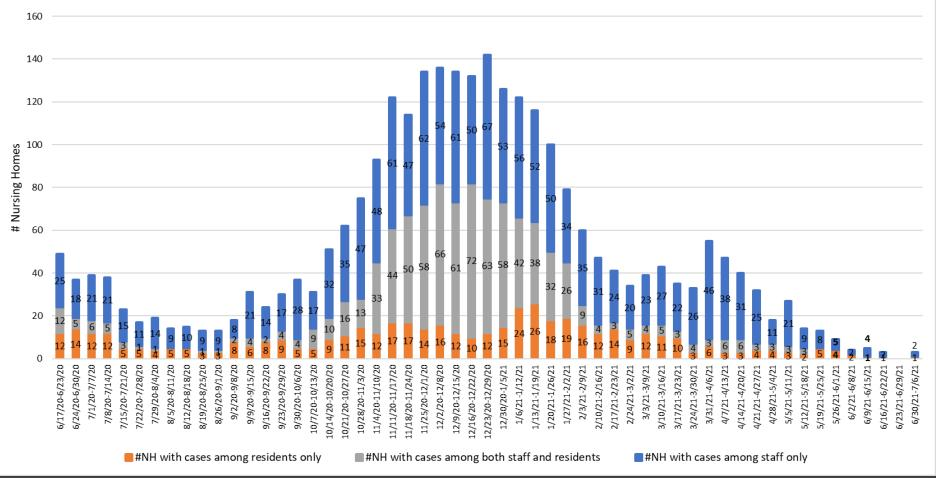
Nursing Home Resident Deaths Due to COVID-19 4/15/2020-7/6/2021

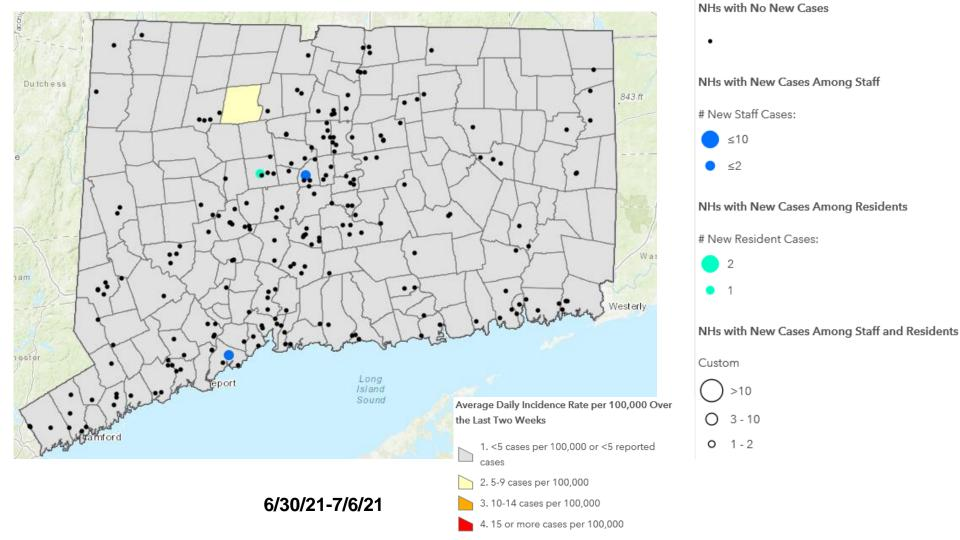


Staff Cases in Connecticut Nursing Homes June 17, 2020–July 6, 2021



Nursing Homes with Positive Staff or Residents June 17, 2020-July 6, 2021





Nursing Home COVID Vaccination Rates

as of June 27, 2021

Resident Vaccination Rates (205 NHs reported)

- Average 89%, Median 91%
- Range 46-100%

Overall- 94% of reporting NHs have resident vaccination rates > 75%

Staff Vaccination Rates (205 NHs reported)

- Average 70%, Median 72%
- Range 31-98%

Overall- 39% of reporting NHs have staff vaccination rates > 75%

- 89% of reporting NHs have staff vaccination rate > 50%
- 55% of reporting NHs have staff vaccination rate > 70%

Routine Testing of Staff

CMS-required parameters and frequency: <u>CMS Memo: QSO-20-38</u> **Antigen OR PCR testing are acceptable.**

If a **positive case** is identified via **antigen testing** (regardless of symptoms), DPH strongly encourages LTCFs to send a specimen to **State Public Health Laboratory (SPHL).**

- SPHL can provide confirmatory PCR results in <48 hrs, M-F.
- A <u>COVID-19 Clinical Test Requisition Form</u> is required for each specimen.
- Transport specimen to state public health lab (transport COLD with ice pack)

COVID-19 Variant Surveillance

- Multiple SARS-CoV-2 variants are circulating globally
- Routine analysis of genetic sequence data enables public health agencies to identify and characterize variant viruses with:
 - Ability to spread more quickly
 - Ability to cause either milder or more severe disease
 - Ability to evade detection by specific tests
 - Decreased susceptibility to medical therapies that employ monoclonal antibodies
 - Ability to evade natural or vaccine-induced immunity
- Variant data is available on a national and state level
 - CDC COVID Data Tracker
 - <u>CT DPH COVID-19 Tracker</u> (Weekly COVID-19 reports published Thursdays)
 - Connecticut SARS-CoV-2 Variant surveillance report (Yale)

Nursing Home Lab Survey

- DPH relies on lab specimens to conduct SARS-CoV-2 variant surveillance
- DPH needs to know the labs that serve you
- Please collaborate with others in your facility to submit a single response by the end of the day today (July 14)
- The information provided in this survey will help us better serve you!
- www.surveymonkey.com/r/37PXMPZ

Joint Session:

Adjustments to DPH Publication of LTC COVID-19 Data

Nursing Home Public Reports

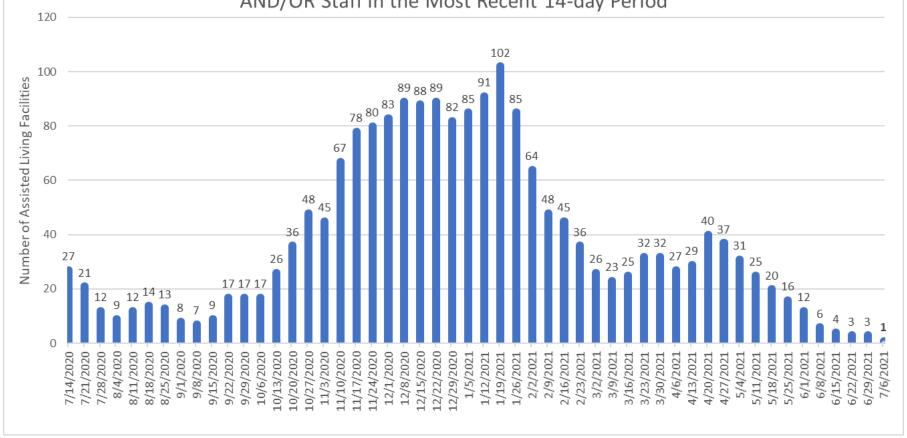
- DPH will now publish NH reports MONTHLY on last Thursday of each month.
- Reporting from NHs to NHSN is still required weekly.
- Prior LTC reports can still be found on our <u>website</u>, and nursing home COVID-19 data are now easily accessible on the <u>CMS Nursing Home Data page</u>.

Assisted Living Public Reports

- DPH will no longer publish regular AL reports.
- Assisted living is NO LONGER REQUIRED to report to DPH weekly.
- Reporting of "institutional outbreaks" is mandated (CGS Sec 19a2a and 19a-215)
 - A single case of COVID-19 is considered an outbreak in a LTCF
 - SALSAs: call the HAI-AR Program (860-509-7995) to report COVID-19 cases

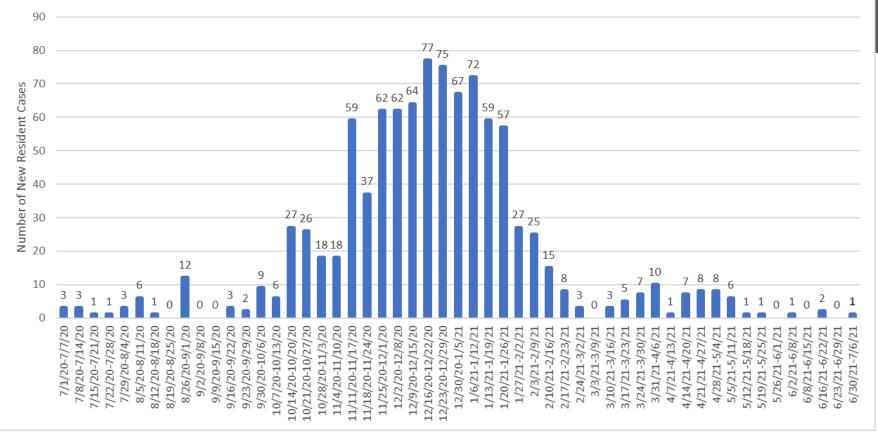
Assisted Living Data



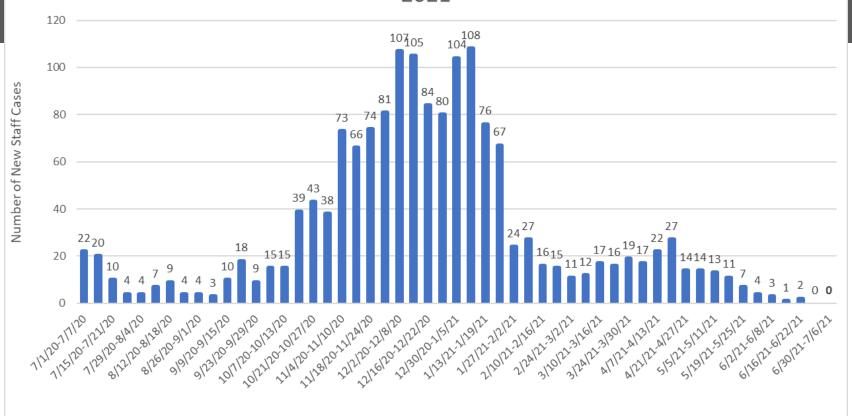


Assisted Living Resident Census: 7,128





New Staff Cases in CT Assisted Living Facilities July 1 2020-July 6, 2021



Assisted Living Facilities with Positive Staff or Residents July 1, 2020-July 6, 2021

